ENERVEX® BEF 500x BOX VENTILATOR

020.1214.0619 August 2024

Product Information

Use

The BEFx is designed to provide movement of air in exhaust and air supply systems. Suitable uses include comfort ventilation, make-up air for laundry and mechanical rooms, and exhaust and air supply in kitchens/bathrooms/laundries in multi-story, multi-family buildings. It can be installed indoors as well as outdoors

Description

The BEFx box ventilator is a high performing exhaust fan with a no-scroll housing design with inlet outlet connections on the same centerline. The design of the inlet and discharge areas assure minimum lint build-up.

The housing's double-wall design completely insulates against fire, noise, condensation and heat with 2" fiberglass insulation. The motor and impeller are mounted on a hinged door to provide easy access for service and cleaning.

The housing design allows the ventilator to be oriented in multiple positions, curb-mountable, inline, standing on a flat surface or suspended from a ceiling.

The fan is designed to exhaust lint-laden air from single or multiple Type I and Type II residential and commercial clothes dryers. The ventilator cannot be used for transport of large particles.

The box ventilator can operate with exhaust temperatures within 10°F (- 12°C) and 400°F (200°C), and at ambient temperatures within - 20°F (- 30°C) and 120°F (50°C).

Meets US Department of Energy 2016 Motor Efficiency Requirements.

Material

The ventilator housing is galvanized steel while the impeller is welded aluminum. The aluminum impeller is statically and dynamically balanced with permanently attached balancing weights.

Motor

The IE5 rated motor is a TEFC, maintenance-free variable speed permanent magnet motor with pre-lubricated and sealed ball bearings and a Class H temperature rating. The motor with controller is rated at 92% efficiency and able to operate as low as 50 RPM. It has integrated protection against overloading, blocking over and under voltage and over-heating. The motor shaft is internally isolated to eliminate the need for external shaft grounding. It is rated for outdoor installation.





ENERVEX certifies that the BEFx shown herein is licensed to bear the AMCA seal.

The ratings shown are based on tests and procedures performed in accordance with AMCA Publication 211 and AMCA Publication 311 and comply with the requirements of the AMCA Certified Ratings Program.



The included EDrive motor control (NEMA4X) is factory programmed by ENERVEX for optimal operation of the ventilator.

Standard Equipment

- Support legs with vibration dampers
- 4" x 4" Junction box with cover and conduit
- EDrive Motor Controller

Optional Accessories

- MEC 24 Modulating Exhaust Control
- EBC 24 Modulating Pressure Controller
- EBC 30/31 Modulating Pressure Controller

Listings

The BEF 500x Box Ventilator is UL Listed in the U.S. and certified for Canada under Underwriters Laboratories Inc. file no. E479840:

- UL 705 Standard for Power Ventilators, Edition 6 Revision Date 2013/12/17. With special consideration for venting lint-laden air from single or multiple dryers
- CSA C22.2 NO. 113-12 Fans and Ventilators Edition 9 Revision Date 2012/10/01

BEF 500x is tested and certified in accordance with ANSI/AMCA standard 211 and AMCA Standard 301.

Complies with and meets Type B, Spark Resistant Construction per AMCA standard 99-0401 classifications of Spark Resistant Construction.

Warranty

2-Year Factory Warranty. Complete warranty conditions are available from ENERVEX Inc.





ENERVEX° **BEF 500x BOX VENTILATOR**

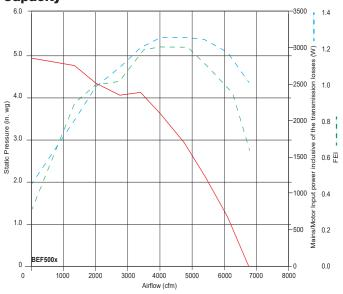
020.1214.0619 August 2024

020.1214.0019 August 202-

Specifications

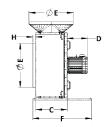
Model	BEF 500x				
Fan Type	Centrifugal Impeller (BC-Wheel)				
Motor Type	ECM, Permanent Magnet				
Voltage Configuration	3x208-240 VAC	3x380-480 VAC			
EDrive Model	321.2214.2200	321.2214.4200			
EDrive Ratings:					
NEMA / IP Rating	4X / IP66	4X / IP66			
Supply Voltage - VAC	3 x 208-240	3 x 380-480			
Power - kW	5.5	5.5			
Max Input Current - Amp	26.4	17.2			
Max Output Current - Amp	24.0	14.0			
Max Over-Current - %	175	175			
Min Operating Temp °F / °C	-4 / -20	-4 / -20			
Max Operating Temp °F / °C	104 / 40	104 / 40			
Motor Ratings:					
Motor Efficiency Class	IE 5	IE 5			
Temperature Class	Н	Н			
NEMA / IP Rating	3S / IP55	3S / IP55			
Max Current - Amp	23	11.4			
Max Speed - RPM	2380	2380			
Power - kW / HP	5.0 / 6.7	5.0 / 6.7			
Torque - Nm	24	24			
Motor Operating Settings:					
Fan Speed - RPM	1750	1750			
Max Power - kW / ~ HP	2.7 / 3.6	2.7 / 3.6			
Max Torque - Nm	7.5	7.5			
Weight					
BEFx - lbs / kg	208 / 95	208 / 95			
EDrive - lbs /kg	15.4 / 7.0 15.4 / 7.0				

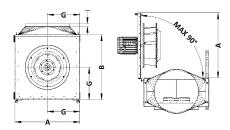
Capacity



Product Information

Dimensions





Model		BEF 500x		
	А	in / mm	33.54 / 852	
	В	in / mm	42.36 / 1076	
	С	in / mm	16.42 / 417	
Dimensions	D	in / mm	9.06 / 230	
	Е	in / mm	19.65 / 499	
	F	in / mm	31.50 / 800	
	G	in / mm	16.77 / 426	
	Н	in / mm	1.97 / 50	

Sound Table

	Sound Power re 10 ⁻¹² Watts					Sones	L _{wo} A			
SP	Octave Bands									
	1	2	3	4	5	6	7	8		
0.570	87	89	96	93	90	84	81	78	38	95
1.063	86	88	95	92	89	84	80	77	37	94
2.009	84	87	94	91	88	82	79	75	33	93
2.968	82	86	93	89	86	80	78	73	30	91

Values shown are for outlet $L_{wo}A$ sound power levels for Installation Type D: ducted inlet, ducted outlet. The sound power level ratings shown are in decibels, referred to 10-12 watts, calculated per AMCA International Standard 301. The A-weighted sound ratings shown have been calculat-ed per AMCA International Standard 301. The sound ratings shown are loudness values in fan sones at a distance of 1.5 m (5 ft) in a hemispherical free field calculated per AMCA International Standard 301. Values shown are for free outlet hemispherical sone levels. dBA levels are not licensed by AMCA International.

Performance certified is for Installation Type D - ducted inlet, ducted outlet. Speed (RPM) shown is nominal. Performance is based on actual speed of test. Performance ratings do not include the effects of appurtenances (accessories).



